Surface Mount Fuse, 7 x 2.54 mm, Quick-Acting F, 125 VAC, 125 VDC



UL 248-14 · 125 VAC · 1	25 VDC · Quick-Acting F	See below: Approvals and Compliance	See below: Approvals and Compliances			
Description - High breaking capacity - Directly solderable on printe	ed circuit boards	Applications - Telecom - Household appliances				
		References Round Solder Pads Type 172	2876			
		Weblinks pdf data sheet, html datasheet, General Product Information, Distributo Stock-Check, Detailed request for product				
Technical Data						
Rated Voltage	63 - 125 VAC, 65 - 125 VDC	Soldering Methods	Reflow, Wave			
Rated current	0.063 - 15A		Soldering Profile			
Breaking Capacity	Breaking Capacity 300 A		235 °C / 2 sec acc. to IEC 60068-2-58, Test Td			
Characteristic	Characteristic Quick-Acting F					
Mounting	PCB,SMT	Resistance to Soldering Heat	260°C / 10 sec acc. to IEC 60068-2-58			
Admissible Ambient Temp.	-55 °C to 85 °C		Test Td			
Climatic Category	55/085/56 acc. to IEC 60068-1	Moisture Sensitivity Level	MSL 1, J-STD-020			
Material: Tube	Ceramics					
Material: Endcaps	Copper alloy, tin-plated					
Unit Weight	0.15 g					
Storage Conditions	0°C to 60°C, max. 70% r.h.					

Approvals and Compliances

5, Rated current

Detailed information on product approvals, code requirements, usage instructions and detailed test conditions can be looked up in Details about Approvals

SCHURTER products are designed for use in industrial environments. They have approvals from independent testing bodies according to national and international standards. Products with specific characteristics and requirements such as required in the automotive sector according to IATF 16949, medical technology according to ISO 13485 or in the aerospace industry can be offered exclusively with customer-specific, individual agreements by SCHURTER.

Approvals

Product Marking

The approval mark is used by the testing authorities to certify compliance with the safety requirements placed on electronic products. Approval Reference Type: MKF

Approval Logo	Certificates	Certification Body	Description
c FL [°] us	UL Approvals	UL	UR File Number: E42088
Product standa	rds		
Organization	Design	Standard	Description
(l)	Designed according to	UL 248-14	Low voltage fuses - Part 14: Supplemental fuses
GE CSA Group	Designed according to	CSA22.2 No. 248.14	Low-Voltage Fuses - Part 14: Supplemental Fuses

MKF

Application standards

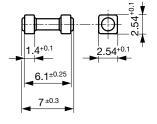
Application standards where the product can be used

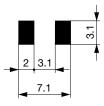
Organization	Design	Standard	Description
IEC.	Suitable for applications acc.	IEC/UL 62368-1	Audio/video, information and communication technology equipment - Part 1: Safety requirements
Compliances			

The product complies with following Guide Lines Initiator Identification Details Description SCHURTER AG The CE marking declares that the product complies with the applicable CE declaration of conformity CE requirements laid down in the harmonisation of Community legislation on its affixing in accordance with EU Regulation 765/2008. UK CA UKCA declaration of conformity SCHURTER AG The UKCA marking declares that the product complies with the applicable requirements laid down in the British Amendment of Regulation (EC) 765/2008 SCHURTER AG Directive RoHS 2011/65/EU, Amendment (EU) 2015/863 RoHS RoHS China RoHS SCHURTER AG The law SJ / T 11363-2006 (China RoHS) has been in force since 1 March Ð 2007. It is similar to the EU directive RoHS. SCHURTER AG On 1 June 2007, Regulation (EC) No 1907/2006 on the Registration, REACH REACH Evaluation, Authorization and Restriction of Chemicals 1 (abbreviated as "REACH") entered into force.

Dimension [mm]

7 mm



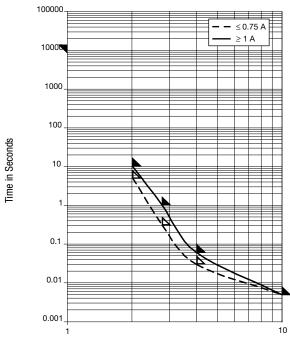


Soldering pads

Pre-Arcing Time

Rated Current In	1.0 x In min.	2.0 x In max.	2.75 x ln max.	4.0 x ln max.	10.0 x ln max.
0.063 A - 0.75 A	4 h	5 s	300 ms	30 ms	5 ms
1 A - 15 A	4 h	10 s	-	60 ms	5 ms

Time-Current-Curves



Multiple of Rated Current In

All Variants

Rated Cur- rent [A]	Rated Vol- tage [VAC]	Rated Vol- tage [VDC]	Breaking Capacity	Voltage Drop 1.0 I _n typ. [mV]	Power Dissi- pation 1.0 I _n typ. [mW]	Melting I ² t 10.0 I _n typ. [A ² s]	Order Number
0.063	125	125	1)	505	32	0.00022 •	7010.9900.03
0.063	125	125	1)	505	32	0.00022 •	7010.9900.57
0.125	125	125	1)	590	74	0.0024 •	7010.9901.03
0.125	125	125	1)	590	74	0.0024 •	7010.9901.57
0.25	125	125	1)	235	59	0.0061 •	7010.9902.03
0.25	125	125	1)	235	59	0.0061 •	7010.9902.57
0.375	125	125	1)	205	77	0.012 •	7010.9903.03
0.375	125	125	1)	205	77	0.012 •	7010.9903.57
0.5	125	125	1)	190	95	0.046 •	7010.9904.03
0.5	125	125	1)	190	95	0.046 •	7010.9904.57
0.75	125	125	1)	170	128	0.09 •	7010.9905.03
0.75	125	125	1)	170	128	0.09 •	7010.9905.57
1	125	125	1)	155	155	0.11 •	7010.9906.03
1	125	125	1)	155	155	0.11 •	7010.9906.57
1.5	125	125	1)	160	240	0.25 •	7010.9907.03
1.5	125	125	1)	160	240	0.25 •	7010.9907.57
2	125	125	1)	150	300	0.72 •	7010.9908.03
2	125	125	1)	150	300	0.72 •	7010.9908.57
2.5	125	125	1)	145	363	0.91 •	7010.9909.03
2.5	125	125	1)	145	363	0.91 •	7010.9909.57
3	125	125	1)	145	435	1.3 •	7010.9910.03
3	125	125	1)	145	435	1.3 •	7010.9910.57
3.5	125	125	1)	140	490	1.7 •	7010.9911.03
3.5	125	125	1)	140	490	1.7 •	7010.9911.57
4	125	125	1)	135	540	2.6 •	7010.9912.03
4	125	125	1)	135	540	2.6 •	7010.9912.57
5	63	125	2)	125	625	4 •	7010.9913.03
5	63	125	2)	125	625	4 ●	7010.9913.57

Rated Cur- rent [A]	Rated Vol- tage [VAC]	Rated Vol- tage [VDC]	Breaking Capacity	Voltage Drop 1.0 I _n typ. [mV]	Power Dissi- pation 1.0 I _n typ. [mW]	Melting I ² t 10.0 I _n typ. c [A ² s]	Order Number
7	63	125	2)	125	875	8.5 ●	7010.9914.03
7	63	125	2)	125	875	8.5 •	7010.9914.57
10	65	65	3)	110	1100	31 •	7010.9915.03
10	65	65	3)	110	1100	31 •	7010.9915.57
12	65	65	3)	110	1320	48 •	7010.9916.03
12	65	65	3)	110	1320	48 •	7010.9916.57
15	65	65	3)	100	1500	92 •	7010.9917.03
15	65	65	3)	100	1500	92 •	7010.9917.57

Availability for all products can be searched real-time: https://www.schurter.com/en/info-center/support-tools/stock-checkdistributors

1) 300 A @ 125 VAC , $\cos \phi \ge 0.95$ / 300 A @ 125 VDC resistiv

2) 300 A @ 63 VAC , $\cos\phi \ge$ 0.95 / 300 A @ 125 VDC resistiv

3) 300 A @ 65 VAC , cos $\phi \geq$ 0.95 / 300 A @ 65 VDC resistiv

Packaging Unit	.xx = .03	100 St. in Blister Tape ESD-plastic bag
acc. IEC 60286-3 Type 2a	.xx = .57	1500 pcs. in tape [W: 12mm and P1: 4mm] on reel [A: 18cm]